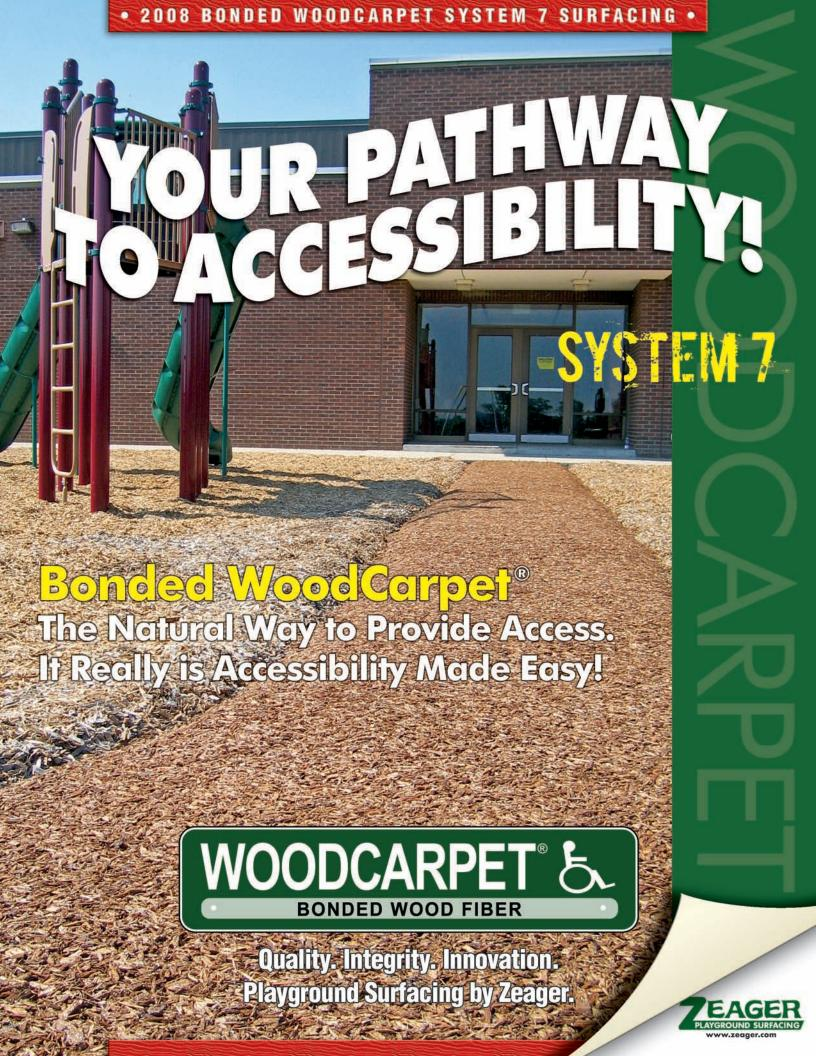



1-877-PLAYSYSTEMS (752-9797) www.creativesystems.com estimating@creativesystems.com





# BONDED WOODCARPET® SYSTEM 7

**An Affordable Engineered Solution!** 

ne-and-one-half inches of WoodCarpet® combined with Zeager's specially formulated binders are spread and tamped over a carefully compacted WoodCarpet® base providing for improved access while maintaining excellent fall protection.

It's one of the easiest and most cost-effective ways to design accessibility into and around key recreational features. And since the top layer is fully bonded, children are not removing material

during normal play – nor bringing wood fibers inside after play. *You'll love this system.* 



## **BONDED WOODCARPET® SYSTEM 7**

Impact Rating: 8" at 8' and 12" at 12'

ADA compliant: Yes

Sub-base: Soil or Sand

GREEN FEATURES: (WoodCarpet Only)


Jon or Juna

Extracted, Processed & Manufactured Regionally. Pre-Consumer Recovered Content.

**KEY FEATURES:** Improved Accessibility.

No Blowing or Scattering Material.

System Discounts Available.



"Our school serves over 600 children, most with some sort of a special need. Their ages range from birth to five years. Over three years ago, Zeager helped us install Bonded WoodCarpet® on one of our playground areas. Since then, we have done nothing to the Bonded WoodCarpet®. We use the area every nice day we get and have no complaints. We would certainly recommend Bonded WoodCarpet® to others."

#### – RANDY ROSS

Building Supervisor, H. Winship Wheatley Special Center Prince Georges County Public Schools, Capital Heights, MD Zeager warrants its Bonded Woodcarpet® to meet ASTM F1292 at an 8 foot fall height when using an 8" layer of Woodcarpet®or at a 12 foot fall height when using a 12 inch layer of Woodcarpet®, for a period of 3 years...

Installation and maintenance in occordance with Zeager's specifications, using Zeager materials, is required. A complete set of installation instructions, maintenance instructions and warranty are available at www.zeagez.com.

#### MAINTENANCE RECOMMENDATIONS

Daily Maintenance

1. Visually inspect and remove all foreign material (trash, stones, branches, etc.).

### MONTHLY MAINTENANCE

 In the play structure use zones, check the Woodcarpet® depth against depth markings on equipment posts or border timbers. Top off as needed.

2. Check and ensure sufficient depth of Woodcarpet® under each Woodcarpet Mat.® Top off as needed.

3. Check and ensure that each anchored Woodcarpet Mat® is securely anchored.

4. If Woodcarpet® is bonded, check for cracks

and weaknesses in the bonded layer. Cut out any loose or cracked sections and fill in with fresh Woodcarpet® and adhesive.

#### NOTES

 Woodcarpet® contains fresh wood. Fresh wood contains tannins, which are a natural preservative found in living plants and trees that rain will eventually wash out of the Woodcappet® into the drain system. This dark brown residue is externally harmless to humans and should gradually diminish.

2. During freezing conditions, Woodcarpet® will likely be less resilient, particularly with poor drainage. Restrict use of the area accordingly.

3. A complete set of installation instructions, maintenance instructions and warranty are available at www.zeaqec.com.